

Level Swichgage® for Engine Liquids

L150 and EL150K1 Series

The L150 Series Level Swichgage instrument is a combination liquid level gage and low-limit switch; each unit includes (1) a chamber with pivotal float, (2) an indicating dial with pointer and (3) a low-level contact. When properly installed and maintained, the float operates the pointer which, in turn, both indicates level during normal operation and closes a switching circuit if the level falls to the low-limit set point.

Applications

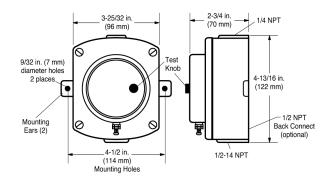
The primary use of the L150/EL150K1 is for engine cooling systems, surge or expansion tanks, condenser radiator or vapor phase systems, pressurized or atmospheric systems. The Level Swichgage instrument can also be used to monitor lube oil, hydraulic fluid or diesel fuel reservoirs and activates alarms and/or shut down at a predetermined minimum level. These instruments are built for low pressure systems with a maximum of 25 psi (172 kPa) [1.72 bar].



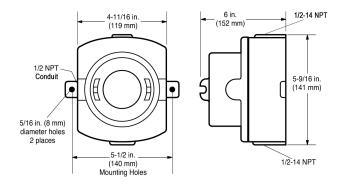
- $^{\rm 1}$ EL150EX Models are CSA Listed for Class I, Division 1, Group C & D Hazardous Locations.
- ² Products covered by this bulletin comply with EMC Council directive 89/336/EEC regarding electromagnetic compatibility except as noted.

Dimensions

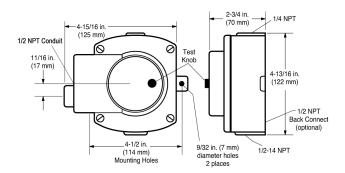
L150



EL150EX

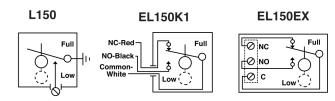


EL150K1



Standard Electrical Diagrams

WARNING: This typical wiring diagram is shown for clarity only. It is not intended for use as installation instructions.



Specifications

L150

Maximum Temperature: 250° F (121° C) **Maximum Operating Pressure:**

25 PSI (172 kPa)

Case: Die cast aluminum, polyurethane coated; approximate dimensions; $4-1/2 \times 4-3/4 \times 2-3/4$

in. (114 x 121 x 70 mm)

Mounting Holes: (2) 9/32 in. (7 mm) diameter

at 4-1/2 in. (114 mm) on center

Float: Brass

Lens: Polycarbonate

O-rings: Saturated Nitrile, are suitable for cool-

ant or hydrocarbons **Gasket:** Nitrile

Vent Tube: $1/4 \times 5$ in. (6 x 127 mm) copper cane with 1/4 NPT x 1/4 in. (6 mm) tube fitting Contact Rating: 2 A @ 30 VAC/DC. Wire: (1) 16 AWG x 26 in. (1.5 mm 2 x 660 mm) with

terminals

Shipping Weight: 29 oz. (0.82 kg.)

Shipping Dimensions: $5-1/4 \times 5-1/4 \times 5-1/2$

in. (133 x 133 x 140 mm)

EL150K1

Maximum Temperature: 250° F (121° C) **Maximum Operating Pressure:**

25 PSI (172 kPa)

Case: Die cast aluminum, polyurethane coated; approximate dimensions; $5 \times 4-3/4 \times 2-3/4$ in. $(127 \times 121 \times 70 \text{ mm})$

Enclosure Rating: IP35

Mounting Holes: (2) 9/32 in. (7 mm) diameter at

4-1/2 in. (114 mm) on center

Float: Brass

Lens: Polycarbonate

O-rings: Saturated Nitrile, are suitable for coolant

or hydrocarbons **Gasket:** Nitrile

Vent Tube: 1/4 x 5 in. (6 x 127 mm) copper cane with 1/4 NPT x 1/4 in. (6 mm) tube fitting **Snap-Switch:** SPDT rated 10 A @ 125 VAC;

0.5 A @ 125 VDC; 10 A 30 VDC

Wire: (3) 18 AWG x 14 in. (1 mm 2 x 356 mm)

Shipping Weight: 42 oz. (1.2 kg.).

Shipping Dimensions: $5-1/4 \times 5-1/4 \times 5-1/2$

in. (133 x 133 x 140 mm)

EL150EX

Maximum Temperature: 250° F (121° C) **Maximum Operating Pressure:**

25 PSI (172 kPa)

Case: Sand cast aluminum, painted; Approximate dimensions; 6-1/2 x 5-3/4 x 5-1/4 in. (165 x 146 x133 mm)

Mounting Holes: (2) 5/16 in. (8 mm) diameter

at 5-1/2 in. (140 mm) on center Float: 304 Stainless steel Lens: Tempered glass

O-rings: Saturated Nitrile, suitable for coolant or

hydrocarbons **Gasket:** Nitrile

Vent Tube: $1/4 \times 5$ in. (6 x 127 mm) copper cane with 1/4 NPT x 1/4 in. (6 mm) tube fitting and 1/2 NPT to 1/4 NPT reducer fitting

 $\textbf{Snap-Switch:} \ \, \textbf{SPDT} \ \, \textbf{rated} \ \, \textbf{10} \ \, \textbf{A} \ \, \textbf{@} \ \, \textbf{125} \ \, \textbf{VAC};$

0.5 A @ 125 VDC; 10 A 30 VDC **Wire:** Wired to terminal block

Laboratory Approvals:

CSA Listed for Hazardous Locations Class I,

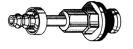
Division 1, Groups C & D

Shipping Weight: 5 lbs. (2.26 kg.) **Shipping Dimensions:** 6-1/2 x 6-3/4 x 6-3/8 in. (165 x 171 x 162 mm)

Radiator Fittings

Murphy PS, PS Barbed and PS-D fittings allow the installation of the L150 / EL150K1 to the radiator when a fitting is not available.





How to Order

Part Number	Model and Description	Notes
15000138	All parts except case and body	L150 Repair Kits
15000101	Case/body assembly	
15000139	All parts except case and body	EL150K1 Repair Kits
15000101	Case/body assembly	
15000100	Lens/switch assembly	
15000110	Cover and float assembly	EL150EX Repair Kits
15000108	Lid assembly	
15000109	Switch/terminal assembly	
15000107	Radiator fitting (PS), thin wall, 1/4 in. (6 mm) tube fitting	
15010202	Radiator fitting (PS-D), for diesel or oil, thick wall (to 1/4 in. [6 mm]), accepts 1/2 in. (13 mm) I.D. hose or 1/4 in. (6 mm) O.D. tubing	Accessories
15010167	Radiator fitting (PS Barbed), thin wall, 1/4 in. (6 mm) tubing or hose	
15700854	Visor Kit, EL150K1 (knob guard)	